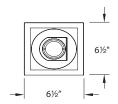
## MT-5LD125 - 1 Light

## Tesla LED Multiple Spots Energy Star®

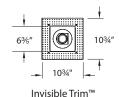
# WAC LIGHTING

### Responsible Lighting®









#### **PRODUCT DESCRIPTION**

High brightness, retractable & adjustable spot light.

#### **FEATURES**

- Energy Star® rated
- · Non-IC rated, airtight housings
- Invisible Trim™ is designed to sit flush with the ceiling for a clean, architectural look

- · Spot and Flood beam spreads
- 45° vertical adjustment and 365° horizontal rotation
- · Accepts one replacement lens
- 50,000 hour rated life
- 5 year WAC Lighting product warranty

#### **FIXTURE PERFORMANCE**

Model #	Beam	CCT	Watts	Lumens	Efficacy	CRI
MT-5LD125T-S927	25°	2700K	22.5W	1095	48.5 Lm/W	90
MT-5LD125T-F927	40°			1105	49 Lm/W	
MT-5LD125T-S27	25°	2700K	22.5W	1245	55 Lm/W	85
MT-5LD125T-F27	40°			1245	55 Lm/W	
MT-5LD125T-S930	25°	3000K	22.5W	1075	48 Lm/W	90
MT-5LD125T-F930	45°			1095	48.5 Lm/W	
MT-5LD125T-S30	25°	3000K	22.5W	1390	62 Lm/W	85
MT-5LD125T-F30	45°			1335	59 Lm/W	
MT-5LD125T-S35	25°	3500K	22.5W	1350	60 Lm/W	85
MT-5LD125T-F35	40°			1330	59 Lm/W	
MT-5LD125T-S40	25°	4000K	22.5W	1515	67 Lm/W	85
MT-5LD125T-F40	40°		22.5 VV	1450	64 Lm/W	65

**Beam** 

S 25°

40° 30

Color Temp 927

27

35

40

930

2700K (90 CRI)

3000K (90 CRI)

2700K

3000K

3500K

4000K

Fixture Type:	
Catalog Number:	
Project:	
Location:	
SPECIFICATIONS	

Construction: Die-cast aluminum heat sink painted white. Trim, housing and junction box are 20 gauge steel. Frame and hanger bars are heavy gauge galvanized steel.

J-Box: Seven knockouts and four Romex® style wiring connectors provided for ease of installation. Rated for branch wiring.

Driver: Universal Input (120V - 277V)

Light Source: High output LED

Dimming: Dim to 10% with electronic low voltage (ELV) dimmer (120V only). 0-10V dimming for 120V and 277V.

Mounting: Supplied with hanger bars, adjustable from 141/2"-25" to accommodate various joist construction and grid sizes. Includes butterfly brackets which mount to 1/2" emt or channel and are vertically adjustable. 6%"  $\times$  6%" cutout with trim, 7¾" × 7¾" cutout for Invisible Trim™. See instruction sheet for details on installation using spackle ring. Accommodates surfaces from ½" to 1" thick.

Finish: Abrasion resistant powder coat paint in White (WT).

Standards: ETL & cETL Damp Location listed; Energy Star rated

IENICES

#### **COLOR LENSES LENSES**

				CI
				Fr
		AMB	Amber	Sp
		BLU	Blue	Ве
Color Lens	LENS-16	GRN	Green	В
		RED	Red	Le
		YEL	Yellow	In
				U۱
				Le

	LENSES	
	Clear Lens Frosted Lens	LENS-16-CL
er	Spread Lens	LENS-16-FR
	Beam Soft Lens	LENS-16-SPR
า	Beam Elongating	LENS-16-BSL
	Lens	LENS-16-BEL
N	Infrared Filter Lens	LENS-16-IR
	UV/Infrared Filter Lens	LENS-16-UI

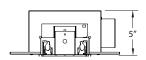
#### **ACCESSORIES**

LENS-16-HCM
LENS-16-CRL
LENS-16-SNOOT

#### **HOUSING ORDER NUMBER**

Non-IC Rated, Airtight New Construction

MT-5LD125H-NA





## Example: MT-5LD125T-S30-WT

MT-5LD125TL Invisible Trim™

**TRIM ORDER NUMBER** 

Model #

MT-5LD125T

**WAC Lighting** www.waclighting.com Phone (800) 526.2588 • Fax (800) 526.2585

Trim

Headquarters/Eastern Distribution Center 44 Harbor Park Drive • Port Washington, NY 11050 Phone (516) 515.5000 • Fax (516) 515.5050

Finish

WT White

Rated

Non-IC

Western Distribution Center 1750 Archibald Avenue • Ontario, CA 91760 Phone (800) 526.2588 • Fax (800) 526.2585